

RESOURCES

888-310-4393 • 120 Frontage Road, Altamont, IL 62411 • www.bk-resources.com



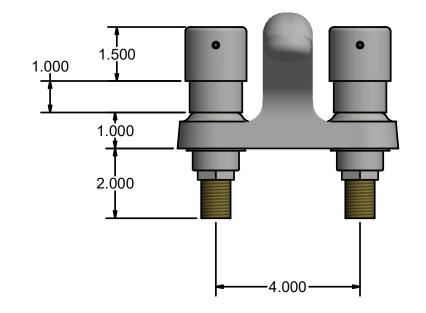
Use your smart phone to scan the above QR code to visit our website: www.bk-resources.com

4" Deck Mounted Hot and Cold Water Lead Free Metering Faucet

Model: MF-4D-G, Lead Free





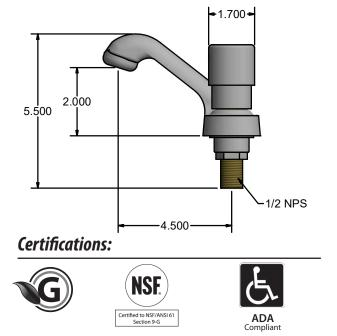


Product Specifications:

- 4" Fixed Centers Polished Chrome Plated Metering Faucet
- Lead Free Product
- 0.5 GPM (1.9 L/min) Vandal Resistant Aerator
- 1-3/4" Vandal Proof MVP Metering Push Handle
- Metering Adjustable Cycle Time Closure Cartridge
- 1/2" NPSM Supply Inlet with Coupling Nut for 3/8" or 1/2" Flexible Riser
- 4" Center to Center Integral Cast Brass Spout
- Operating Pressure: 20-125 PSI
- Operating Temperature: 40-140°F

Maintenance:

Do not use abrasive cleaners, chemicals or solvents as they can result in surface damage. Use mild soap and warm water for cleaning.



PRODUCT SPECIFICATION SHEE

BK RESOURCES

Due to our commitment to improving our products, specifications are subject to change without notice.



RESOURCES

888-310-4393 • 120 Frontage Road, Altamont, IL 62411 • www.bk-resources.com

4" Deck Mounted Hot and Cold Water Lead Free Metering Faucet Model: MF-4D-G, Lead Free



For adjustment of the preset timing, follow these directions:

Step 1

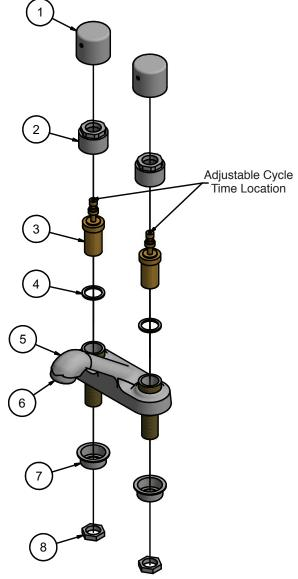
Remove the Push Button assembly cap (#1) by pulling out the red or blue temperature indicator button and loosening the mounting set screw underneath with an Allen wrench. Lift the cap up, exposing the valve stem (#3). Place a small standard screwdriver in the hole located in the center of the top of the stem.

Step 2

Turn left to shorten the amount of time the valve stays open or right to lengthen the amount of time.

Step 3

Once you have achieved the desired run time, place the cap (#1) back on the stem. Tighten the set screw to hold the cap in place, then replace the red or blue temperature indicator button.



Exploded Parts Detail:

Diagram #	Quantity	Part Number	Description
1	2	MF-PH	Push Button Assembly
2	2	MF-4D-BT	Bonnet
3	2	MF-MV	Valve
4	2	MF-ORING	0 Ring
5	1	MF-4D-BODY	Faucet Body
6	1	MF-4D-AER	Aerator Assembly
7	2	MF-MS	Mounting Spacer
8	2	MF-MN	Mounting Nut

Due to our commitment to improving our products, specifications are subject to change without notice.



Page 2/2