

PROJECT:		
ITEM #		QTY:
MODEL #		
AIA #	SIS #	

## **SOLID DOOR EXTRA TALL ROLL-THRU WARMING CABINET**

### HIS-1D-1-PT-XH



### **EXCLUSIVE WARRANTY**

- 7 Year Parts & Labor Warranty
- Exclusive 2 Year Warranty On Magnetic Door Gaskets
- Lifetime Warranty On Handles & Hinges (parts only)



### CABINET CONSTRUCTION

- Stainless Steel Interior And Exterior (galvanized back, top and bottom)
- Heavy-Duty Cam Hinges
- Stay-Open Door Feature For Easy Product Loading
- · Heavy-Duty 20 Gauge Stainless Steel Door
- · Heavy-Duty Cylinder Locks
- · Stainless Steel Interior Door Liner
- · Adjustable Door Wiper Gaskets
- · One-Piece, Snap-In Magnetic Door Gaskets
- · Low Profile Vertical Door Handles
- · Hinged Front Shroud
- · Stainless Steel Breaker Caps
- Accepts Cart: 26 1/2"W x 29"D x 71 1/2"H (cart not included)
- · 8' Cord And Plug (see electrical data for details)

### **FEATURES**

- · Full Electronic Control With Touchpoint Interface
- · Adjustable Electronic Temp Control from 80°F To 180°F
- · Built-In, Adjustable Humidity Control Vent
- · Safety Shielded Strip Type Heating Elements
- Externally Mounted Blower Maintains Even Temperatures
- · Manager's Lockout Feature



Please Verify Qualifying Units By Visiting: www.energystar.gov/cfs

# C UUS WHEN KE AQ

### **OPTIONS & ACCESSORIES**

- Stainless Steel Back And Shroud
- Door Swing Orientation (at time of order)
- Correctional Package

- · Exterior Door Laminate
- Glass Door

3779 Champion Blvd, Winston-Salem, NC 27105 ph: (888) 845-9800 | fax: (800) 253-5168

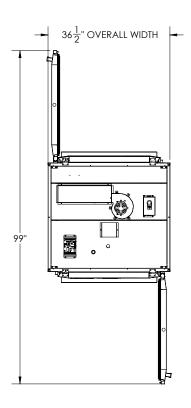
Rev. 10/22/24 Printed in U.S.A.

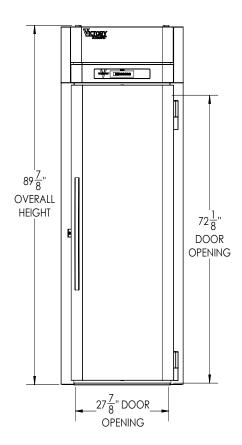
APPROVAL: \_\_\_\_\_ DATE: \_\_\_\_

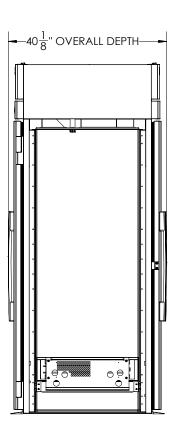


# HIS-1D-1-PT-XH









We reserve the right to change specifications and product design without notice. Such revisions do not entitle the buyer to corresponding changes, improvements, additions or replacements for previously purchased equipment. Dimensional tolerances +/- 1/4". Metric dimensions (MM)

### 12" Top clearance is required

CHARACTERISTICS		ELECTRICAL DATA		SHIPPING DETAILS	
Net Capacity (cubic ft.)	38.1	Cabinet Voltage	208-240/60/1	Height	94"
Width, Overall (in.)	36 1/2"	Total Amperes	6.8	Width	45"
Depth, Overall (with handle)	40 1/8"	NEMA Plug	6-20P	Depth	45"
Height Overall	89 7/8"	HEATING DATA		Crated Weight	476 lbs
Depth, Door Open 90°	99"	Heater Watts	1500		
Door Openings (in.)	27 7/8" x 72 1/8"				
No. Of Doors	2				

3779 Champion Blvd, Winston-Salem, NC 27105 | ph: (888) 845-9800 | fax: (800) 253-5168

Rev. 10/22/24 Printed in U.S.A.

