BEVERAGE-AIR

SCHOOL	MILK	COL	DV	VALL	COOL	ER
SM49HC	Single	Acce	SS	Coole	r	

Hydrocarbon Series

Project:	AIA#
Item:	
Location:	SIS#
Approved:	

#

MODEL: SM49HC-W



3 Year Parts/Labor Warranty Additional 4 Year Compressor Warranty

CABINET CONSTRUCTION

- White coated steel exterior
- Interior features a one-piece, stainless steel back, front, floor with galvanized side walls for maximum milk crate support
- Stainless steel lids, hinged door and door latches
- Self-latching doors/lids with safety bumpers
- Full electronic control
- Heavy-duty epoxy coated steel wire floor racks standard
- Floor drain is centrally located for easy cleaning and connecting to drain hose with hose adapter
- Flexible compression door gaskets, ensures a tight seal
- Exterior thermometer
- Cylinder lock
- 4" Heavy-duty plate casters (2 with locks)
- Cold wall milk coolers are designed to hold product temperature during service. Product should be removed at the end of service and moved to long-term, refrigerated storage

OPTIONS & ACCESSORIES

- Stainless steel interior on white models -02
- Corner bumpers
- · Cafeteria tray slides
- Graphics

REFRIGERATION SYSTEM

- Uses environmentally friendly, energy efficient R290 refrigerant, and meets all regulatory requirements for CARB, SNAP, DOE & more
- Maintains product temperature between 36°F to 40°F



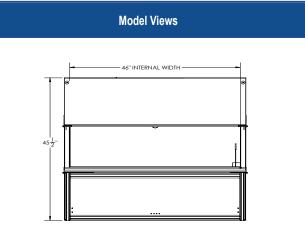


3779 Champion Blvd., Winston-Salem, NC 27105 1-888-845-9800 Fax: 1-336-245-6453 Beverage-Air.com Sales@bevair.com

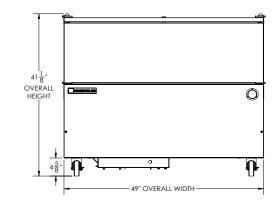


MODEL	SM49HC-W			
EXTERNAL DIMENSIONAL DATA				
Width Overall (in)	49"			
Depth Overall (in)	30 %"			
Height Overall with Casters (in)	41 ½"			
Number of Lids/Doors	Single Access			
Depth with Door Open 90° (in)	45 ½"			
INTERNAL DIMENSIONAL DATA				
NET Capacity (cubic ft.)	20.32			
Internal Width Overall (in)	46"			
Internal Depth Overall (in)	27"			
Internal Height Overall (in)	25 ¾"			
CASE CAPACITY				
13" X 13" X 11"	12			
19" X 13" X 11"	8			
ELECTRICAL DATA				
Full Load Amperes	2.2			
REFRIGERATION DATA				
Horsepower	1/3			
Capacity (BTU/Hr)	1367			
Heat Rejection (BTU/Hr)	2050.5			
Charge (lbs/grams)	0.1764/80			
SHIPPING DATA				
Gross Weight - Crated	338 lbs			
Height - Crated	48"			
Width - Crated	52"			
Depth - Crated	34"			

School Milk Cooler - Single Access Model: SM49HC-W

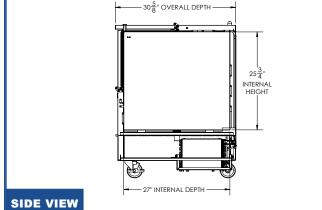


PLAN VIEW









ELECTRICAL CONNECTION



Units pre-wired at factory and include 8' long cord and plug set.



3779 Champion Blvd., Winston-Salem, NC 27105 1-888-845-9800 Fax: 1-336-245-6453 Beverage-Air.com Sales@bevair.com

