

PROJECT:	
ITEM #	QTY:
MODEL #	
AIA #	SIS #

EXTRA WIDE PASS-THRU SOLID DOOR REACH-IN WARMING CABINET

HS-2D-1-EW-PT



EXCLUSIVE WARRANTY

- 7 Year Parts & Labor Warranty
- ► Exclusive 2 Year Warranty On Magnetic Door Gaskets
- ► Lifetime Warranty On Handles & Hinges (parts only)



CABINET CONSTRUCTION

- · Stainless Steel Exterior And Interior
- · 20 Gauge Stainless Steel Doors
- · Stainless Steel Interior Door Liner
- · Heavy Duty Cam Lift Hinges With 120 Stay-Open Feature
- · Proximity Door Switch Activates Interior Incandescent Lighting
- · Heavy-Duty Cylinder Locks
- · One Piece, Snap-In Magnetic Door Gaskets
- · Low Profile Vertical Door Handles
- · Hinged Front Shroud
- · Stainless Steel Breaker Caps
- · 6 Silver Freeze Wire Shelves
- · 6" High Adjustable Stainless Steel Legs
- · 8' Cord And Plug (see electrical data for details)

FEATURES

- · Full Electronic Control With Touchpoint Interface
- · Adjustable Electronic Temp Control from 80°F To 180°F
- · Built-In, Adjustable Humidity Control Vent
- · Safety Shielded Strip Type Heating Elements
- Externally Mounted Blower Maintains Even Temperatures





Please verify qualifying units by visiting: www.energystar.gov/cfs

OPTIONS & ACCESSORIES

- · Stainless Steel Back And Shroud
- Tray Slides (type A & A/C)
- 3" Or 6" Casters

- Stainless Steel Kick Plate
- Door Swing Orientation (at time of order)
- Exterior Door LaminateAdditional Shelves
- Correctional Package

· 6" Seismic Legs

3779 Champion Blvd, Winston-Salem, NC 27105

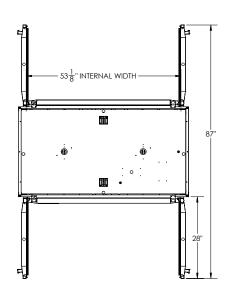
ph: (888) 845-9800 | fax: (800) 253-5168

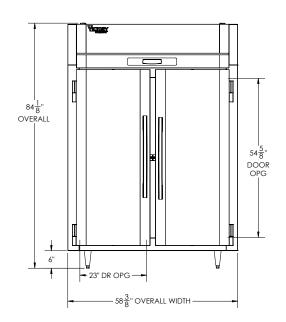
Rev. 11/26/24 Printed in U.S.A.

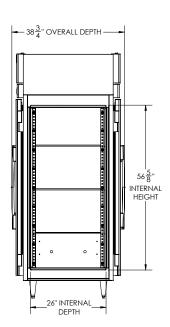
APPROVAL: _____ DATE: ____











We reserve the right to change specifications and product design without notice. Such revisions do not entitle the buyer to corresponding changes, improvements, additions or replacements for previously purchased equipment. Dimensional tolerances +/- 1/4". Metric dimensions (MM)

12" Top clearance is required

CHARACTERISTICS		ELECTRICAL DATA		SHIPPING DETAILS	
Net Capacity (cubic ft.)	52.97	Cabinet Voltage	208-240/60/1	Height	88"
Width, Overall (in.)	58 3/8"	Total Amperes	11.3/13.0	Width	66"
Depth, Overall (with handle)	38 3/4"	NEMA Plug (8' cord)	6-20P	Depth	45"
Height Overall (6" legs)	84 1/8"	Heater Watts	2260/3000	Crated Weight	568 lbs
Depth, Door Open 90°	87"				
Door Opening (in.)	23" x 54 5/8"				
No. Of Doors/Shelves	4/6				

3779 Champion Blvd, Winston-Salem, NC 27105 | ph: (888) 845-9800 | fax: (800) 253-5168

Rev. 11/26/24 Printed in U.S.A.

