# WORKTOP FREEZER (0°F)

# Model: SWF32N-D

Natural Refrigerant R-290 Model

# 32" Worktop Freezer with Drawers

Stainless steel front, top and end panels, aluminum back and interior.



# **Options and Accessories**

(upcharge and lead times may apply)		
Stainless steel interior	Adjustable legs	
Stainless steel back	Drawers locks	
Overshelves (single or double)	Special electrical requirements (consult factory)	

Consult factory for other model configurations, options and accessories.

Project Name:	
Model Specified:	
Location:	
Item No:	Quantity:
AIA #:	SIS #:

# **Standard Model Features**

#### **REFRIGERATION SYSTEM**

Performance-rated refrigeration system Natural, environmentally-safe, high-efficiency R-290 refrigerant<sup>1</sup> Automatic, energy saving, non-electric condensate evaporator Non-corrosive, plasticized fin evaporator coil Easily serviceable, back mounted compressor

### **CABINET ARCHITECTURE**

2" non-CFC polyurethane foam insulation Smooth, polished chrome drawer handles Stainless steel roll-out drawers Magnetic snap-in drawer gaskets Completely enclosed, vented and removable case back 5" casters

# **MODEL FEATURES**

Electronic controller w/digital display & hi-low alarm Automatic electric defrost

<sup>1</sup> R-290 refrigerant meets all federal and state regulatory requirements.



**Toll-Free: 800-523-7138** Phone: 215-244-1400 Fax: 215-244-9579

539 Dunksferry Road Bensalem, PA 19020 www.continentalrefrigerator.com

**APPROVAL:** 

### **Model Specifications**

DIMENSIONAL DATA	
Net Capacity (cu. ft.)	9.0 (253 cu l)
Width, Overall (in.)	32 (813 mm)
Depth, Overall (in.) (incl. handles & bumpers)	32 3/16 (818 mm)
Height, Overall (in.) (incl. 5" casters)	35 1/4 (895 mm)
No. of Drawers (two tier)	2

#### **REFRIGERANT DATA**

Condensing Unit Size (H.P.)	1/3
Capacity (BTU/Hr)*	180

#### **ELECTRICAL DATA**

Voltage (int'l)	115/60/1 (220/50/1)
Total Amps (int'l)	5.6 (3.3)
Defrost Amps (int'l)	4.8 (2.4)
10 ft. Cord/Plug [attached] (int'l)	Yes (No)

1800

#### **SHIPPING DATA**


Weight (lbs.)	221 (100 kg)
Height - Crated (in.)	43 1/4 (1099 mm)
Width - Crated (in.)	40 (1016 mm)
Depth - Crated (in.)	37 1/4 (946 mm)

#### **DRAWER PAN CONFIGURATIONS**

Two Tier: (1) 12 x 20 x 6 pan per drawer or (1) 1/2 size x 6 & (2) 1/3 x 6 pans per drawer

\* Rating @ -15°F evaporator, 90°F ambient

Figures in parentheses reflect metric equivalents rounded to the nearest whole unit.





Toll-Free: 800-523-7138 Phone: 215-244-1400 Fax: 215-244-9579

539 Dunksferry Road Bensalem, PA 19020 www.continentalrefrigerator.com

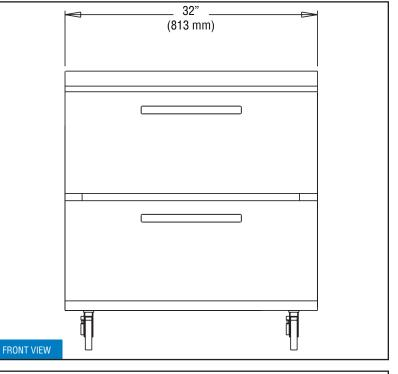
Due to our continued efforts in developing innovative products, specifications subject to change without notice.

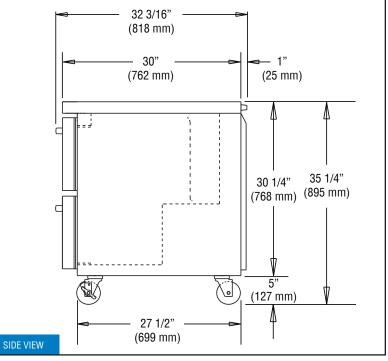




MADE IN THE U.S.A.

**Model Plan Views** 





IMPORTANT NOTE: If the cabinet is located directly against a wall, a minimum clearance of 3" is required on sides, front and rear.