# WORKTOP FREEZER (0°F)

# Model: SWF32N

Natural Refrigerant R-290 Model

# 32" Worktop Freezer with Solid Door

Stainless steel front, top and end panels, aluminum back and interior.



# **Options and Accessories**

(upcharge and lead times may apply)		
Stainless steel interior	Stainless steel shelves	
Stainless steel back	Adjustable legs	
Overshelves (single or double)	Door lock	
Add'l epoxy-coated steel shelves	Special electrical requirements (consult factory)	

Consult factory for other model configurations, options and accessories.

Project Name:	
Model Specified:	
Location:	
Item No:	Quantity:
AIA #:	SIS #:

# **Standard Model Features**

#### **REFRIGERATION SYSTEM**

Performance-rated refrigeration system Natural, environmentally-safe, high-efficiency R-290 refrigerant<sup>1</sup> Automatic, energy saving, non-electric condensate evaporator Non-corrosive, plasticized fin evaporator coil Easily serviceable, back mounted compressor

### **CABINET ARCHITECTURE**

2" non-CFC polyurethane foam insulation
Smooth, polished chrome door handle
Spring loaded, self closing door
Magnetic snap-in door gasket
Heavy-duty, epoxy-coated steel shelf
Completely enclosed, vented and removable case back
5" casters

# **MODEL FEATURES**

Electronic controller w/digital display & hi-low alarm	
Field rehingeable door	
Automatic electric defrost	

<sup>1</sup> R-290 refrigerant meets all federal and state regulatory requirements.



**Toll-Free: 800-523-7138** Phone: 215-244-1400 Fax: 215-244-9579

539 Dunksferry Road Bensalem, PA 19020 www.continentalrefrigerator.com

**APPROVAL:** 

# **Model Specifications**

### **Model Plan Views**



Net Capacity (cu. ft.)	9.0 (253 cu l)
Width, Overall (in.)	32 (813 mm)
Depth, Overall (in.) (incl. handle & bumpers)	32 3/16 (818 mm)
Height, Overall (in.) (incl. 5" casters)	35 1/4 (895 mm)
Shelf Area (sq. ft.)	3.9 (.4 sq m)
No. of Shelves	1
No. of Doors	1
Interior Depth (in.)	See Drawing
Interior Height (in.)	26 1/4 (667 mm)
Interior Width (in.)	28 (711 mm)

### **REFRIGERANT DATA**

Condensing Unit Size (H.P.)	1/3
Capacity (BTU/Hr)*	1800

#### **ELECTRICAL DATA**


Voltage (int'l)	115/60/1 (220/50/1)
Total Amps (int'l)	5.6 (3.3)
Defrost Amps (int'l)	4.8 (2.4)
10 ft. Cord/Plug [attached] (int'l)	Yes (No)

#### **SHIPPING DATA**

Weight (lbs.)	221 (100 kg)
Height - Crated (in.)	43 1/4 (1099 mm)
Width - Crated (in.)	40 (1016 mm)
Depth - Crated (in.)	37 1/4 (946 mm)

\* Rating @ -15°F evaporator, 90°F ambient

Figures in parentheses reflect metric equivalents rounded to the nearest whole unit.





**Toll-Free: 800-523-7138** Phone: 215-244-1400 Fax: 215-244-9579

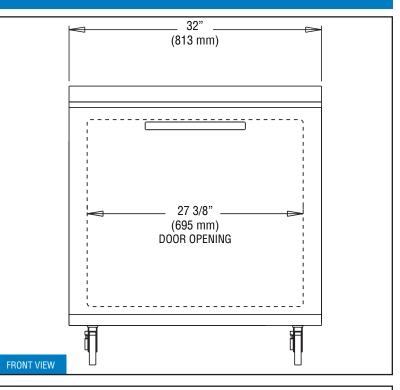
539 Dunksferry Road Bensalem, PA 19020 www.continentalrefrigerator.com

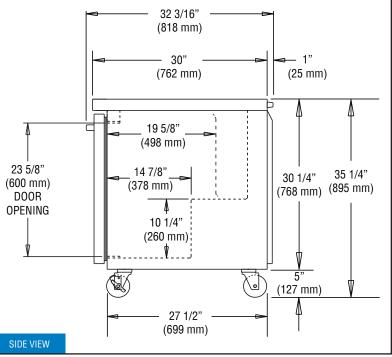
Due to our continued efforts in developing innovative products, specifications subject to change without notice.





MADE IN THE U.S.A.





**IMPORTANT NOTE:** If the cabinet is located directly against a wall, a <u>minimum clearance of 3" is required</u> on sides, front and rear.