

PROJECT NAME	LOCATION		AIA#
ITEM #	QTY	Model #	SIS#

# **SPEC SERIES®**

ROLL-THRU SOLID SWING DOOR HEATED CABINET

models

STR1HRT-1S-1S

STA1HRT-1S-1S

STG1HRT-1S-1S



STR1HRT-1S-1S		
Exterior	Stainless steel door, front & sides.	
Interior	Stainless steel side walls, back, floor, door liner, & ceiling.	

STA1HRT-1S-1S		
Exterior	Stainless steel door, front & sides.	
Interior	Aluminum side walls & back. Stainless steel floor & ceiling.	

STG1HRT-1S-1S		
Exterior	Stainless steel door, with matching aluminum sides.	
Interior	Aluminum side walls & back. Stainless steel floor & ceiling.	

**SPECIFICATIONS** 

35

371/2

833/4

U.S.

2000

14-20P

9 ft.

† Depth does not include 41/8" (105 mm) for

\* Height does not include 1" (26 mm) for

system mechanical components. Requires 115/208-240/60 Hz, single phase,

889

953

2128

International

2.74 M.

**Dimensions** 

Length

Depth

Height

**Electrical** Watts

Voltage

NEMA

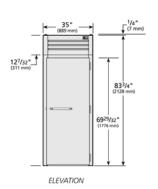
Cord Length


ramp each side.

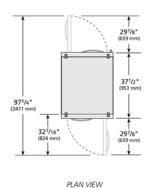
3 pole, 4 wire circuit.

115/208-230/1 NEMA-14-20R

# plan view







 $Specifications \ subject \ to \ change \ without \ notice.$  Chart dimensions are rounded up to the nearest  $\frac{1}{6}$ " (millimeters rounded up to the next whole number).





PROJECT NAME	LOCATION		AIA#
ITEM #	QTY	MODEL #	SIS#

# **SPEC SERIES®**

ROLL-THRU SOLID SWING DOOR HEATED CABINET

models

STR1HRT-1S-1S

STA1HRT-1S-1S

STG1HRT-1S-1S



# standard features

## **HEATER SYSTEM**

- Cabinet designed to provide holding temperatures of 140°F to 180°F (60°C to 82.2°C). Heating system controlled by exterior on/off switch and electronic temperature control.
- Two (2) stainless steel (for corrosion resistance), finned tube heating elements (1000 watts each) for uniform generation of electric heat. Cabinet comes with a total of 2000 watts.
- Equipped with low-velocity fans to assure even temperature distribution throughout the cabinet. Fans are controlled by exterior on/off switch.
- Manually controlled vent located on top of the cabinet for positive humidity control.

### CABINET CONSTRUCTION

- Stainless steel breaker caps.
- Insulation entire cabinet structure and solid door are foamed-in-place using Ecomate. A high density, polyurethane insulation that has zero ozone depletion potential (ODP) and zero global warming potential (GWP).

- One (1) heavy gauge stainless steel ramp.
- Designed to accept roll-in racks (inboard castors) with a maximum dimension of 27"L x 29"D x 66"H (686 mm x 737 mm x 1677 mm).

## **DOORS**

- Lifetime guaranteed bolt style door locks standard.
- Lifetime guaranteed heavy duty all metal working door handles.
- Positive seal self-closing doors with 120° stay open feature.
   Lifetime guaranteed external cam lift door hinges, Three (3) per door section.
- Magnetic door gasket of one piece construction, removable without tools for ease of cleaning.

#### LIGHTING

 Incandescent interior lighting; lights activated by exterior on/off switch, safety shielded.

### **MODEL FEATURES**

 Exterior, color coded, temperature display; accurate direct reading of internal cabinet temperature.

- Designed to hold warm baked or cooked food. Cabinet is not designed to heat ambient or cold product.
- Interior bumpers protect cabinet walls from abuse caused by rollin carts.
- 12" x 20" (305 mm x 508 mm) pan for water included, if additional humidity is required.
- NSF-4 compliant for open food product.

### **ELECTRICAL**

- True requires that a sole use circuit be dedicated for the unit.
- Unit completely pre-wired at factory and ready for final connection to a 115/208-240/60 Hz. single phase, 20 amp dedicated outlet. Cord and plug set included.

# OPTIONAL FEATURES/ ACCESSORIES

(upcharge & lead times may apply)

· Security package.

#### WARRANTY\*

Three year warranty on all parts and labor and an additional 2 year warranty on compressor. (U.S.A. only)

\*RESIDENTIAL APPLICATIONS: TRUE assumes no liability for parts or labor coverage for component failure or other damages resulting from installation in non-commercial or residential applications.

METRIC DIMENSIONS ROUNDED UP TO THE
NEAREST WHOLE MILLIMETER
SPECIFICATIONS SUBJECT TO CHANGE

WITHOUT NOTICE

